







Historically underserved subgroups from charter public schools perform better on state assessments

PERCENT OF STUDENTS THAT MET OR EXCEEDED GRADE LEVEL BENCHMARKS

	COLORADO CHARTER PUBLIC SCHOOLS	NON-CHARTER PUBLIC SCHOOLS
FREE OR REDUCED-PRICE LUNCH STUDENTS	27.8%	22.4%
 LANGUAGE ARTS	19.4%	14.6%
 MATH		
ENGLISH LANGUAGE LEARNERS	28.7%	19.7%
 LANGUAGE ARTS	22.1%	14.8%
 MATH		
STUDENTS WITH DISABILITIES	10.1%	6.5%
 LANGUAGE ARTS	8.6%	5.8%
 MATH		

Source: Based on the results of the 2015 PARCC assessments.

