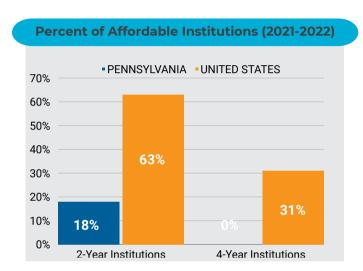
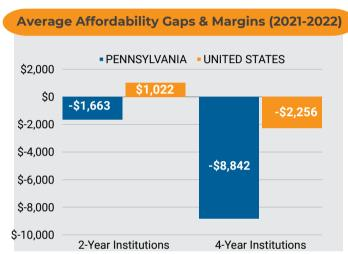


College Affordability in Pennsylvania

NCAN's research documents the prevalence of "unaffordability" at public two-year and four-year institutions for students from low- and moderate-income families. The following charts demonstrate the affordability landscape of postsecondary education. When net price and emergency expenses are not covered by subsidized loans and student earnings from part-time employment, NCAN defines the remaining deficit as an "affordability gap." In instances where the sum of loans and wages equals or surpasses the sum of net price and emergency costs, we refer to the surplus as "an affordability margin."





Source: National College Attainment Network, 2023. "The Growing Gap: Public Higher Education's Lack of Affordability for Pell Grant Recipients."

The **Pell Grant** is a federal need-based aid award that helps millions of students annually.

There are

163,841

Pell Grant recipients in Pennsylvania.

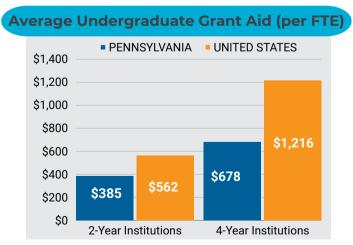
Pennsylvania receives

\$735,071,397

in Pell Grant funding each year.

Source: Federal Student Aid Pell Grant 2021-2022 End of Year Report.

State grant programs are crucial for college access and success, and can be based on financial need, merit, or a variety of factors.



Source: SHEEO, 2022. "State Higher Education Finance (SHEF) Report."

College Access & Completion in Pennsylvania

The **Financial Application for Federal Student Aid (FAFSA)** determines eligibility for many types of financial aid. FAFSA completion is strongly associated with college enrollment. Nationally, 59% of high school seniors completed the FAFSA for the 2023-2024 cycle.

52%

of high school seniors in Pennsylvania **completed a FAFSA** for the 2023-2024 cycle (as of 7/1/2023).

Pennsylvania ranks

24th

in FAFSA
Completion

Source: NCAN, Form Your Future FAFSA Tracker. www.formyourfuture.org.

The PENNSLYVANIA Class of 2023 left

\$119 million

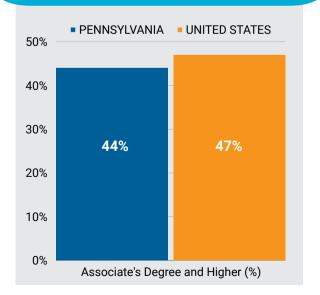
in Pell Grants unclaimed, by not completing a FAFSA.

Source: NCAN, Pell Dollars Left on the Table Report.



The chart to the right reflects **degree attainment** (including an associate's degree or higher,) for adults ages 25 and older.

Degree Attainment for Adults (Ages 25+)



Source: United States Census Bureau, 2022. American Community Survey.

